Learning Objective:

Can I say, write and read the digraph 'ay'.



Revisit/ Review:

Use the sound mat on the next slide to practise the sounds that you have already learnt.

Play 'fastest finger'

- ask your grown-up to say a sound can you point to it.
- now you say a sound can your grown up find it.



My Phase 3 Sound Mat

































igh







00



00



αr



or



ur



ow



οi



ear



air



ure



Pure










Teach:




- · ay is a phoneme and digraph.
- · a and y join together to make ay.
- · Makes the same sound as ai.






 Can you think of any words which have the digraph 'ay'?

 Where in the word do you <u>normally</u> find this digraph?





The 'ay' is <u>normally</u> at the end of the words clay tray


play may say day

Stray delay
But there are always exceptions
crayon

Practise:

Write down as many 'ay' words as you can remember.

Go back to the last slide to check them.





Apply:

Have a go at reading these questions/ sentences:

Can a crayon spray paint?

Can a stray cat play?

Do not delay unless you want to stay all day.





Tricky words:

oh their people

Read, say, spell and write.

